Switch Datasheet | UTP3106-PSB, UTP3106-PSD, UTP3210-PSD

4-Port FE PoE+ 2-Port Fast Ethernet Switch

4-Port FE PoE++ 2-Port Fast Ethernet Switch

8-Port FE PoE++ 2-Port Gigabit Ethernet Switch

Overview

This series contains the following types:

- UTP3106-PSB: 4-Port FE PoE+ 2-Port Fast Ethernet Switch
- UTP3106-PSD: 4-Port FE PoE++ 2-Port Fast Ethernet Switch
- UTP3210-PSD: 8-Port FE PoE++ 2-Port Gigabit Ethernet Switch

4-Port FE PoE++ 2-Port Fast Ethernet Switch Ethernet Switch provides 4*10/100Mbps RJ-45 Ethernet ports, 2*10/100Mbps uplink RJ-45 Ethernet ports. 8-Port FE PoE++ 2-Port Gigabit Ethernet Switch provides 8*10/100Mbps RJ-45 Ethernet ports, 2*10/100/1000Mbps uplink RJ-45 Ethernet ports. All downlink RJ-45 ports support Power-over-Ethernet (PoE).

4-Port FE PoE+ 2-Port Fast Ethernet Switch can deliver up to 30W power per port.

4-Port FE PoE++ 2-Port Fast Ethernet Switch can deliver up to 90W power for port 1, and deliver up to 45W power for ports 2 to 4 each.

8-Port FE PoE++ 2-Port Gigabit Ethernet Switch can deliver up to 45W power per port. It can be set by DIP switch to deliver up to 90W power for port 1, disabled PoE function for port 2 at the same time, and deliver up to 45W power for ports 3 to 8 each.

The switch supports 3 working modes through DIP switch: Default, VLAN and CCTV. Under VLAN and CCTV mode, it supports PoE watchdog features, which can detect and restart the camera automatically if it stops working. It can be widely used in video security monitoring systems, network projects, etc.

Features and Highlights

The switch meets IEEE 802.3af/at/bt standard.

Abundant Interfaces

UTP3106-PSB/ UTP3106-PSD: 4*10/100BASE-T PoE RJ-45(Auto MDI/MDIX)

2*10/100BASE-T RJ-45(Auto MDI/MDIX)

UTP3210-PSD: 8*10/100BASE-T PoE RJ-45(Auto MDI/MDIX)
 2*10/100/1000BASE-T RJ-45(Auto MDI/MDIX)

PoE Mode DIP Switch

• UTP3210-PSD PoE mode can be set by DIP switch.

Mode1: 45W max for each port.

Mode2: 90W max for port 1, disabled PoE function for port 2, 45W max for ports 3 to 8 each.

One-key Smart Mode

- Default: All ports are free to communicate, transmission distance: 0~100m.
- VLAN: downlink ports are isolated from each other, but can communicate with uplink ports. This mode supports PoE watchdog.
- CCTV: the transmission distance is extended up to 250m, but the rate is limited to 10Mbps. This mode supports PoE watchdog.









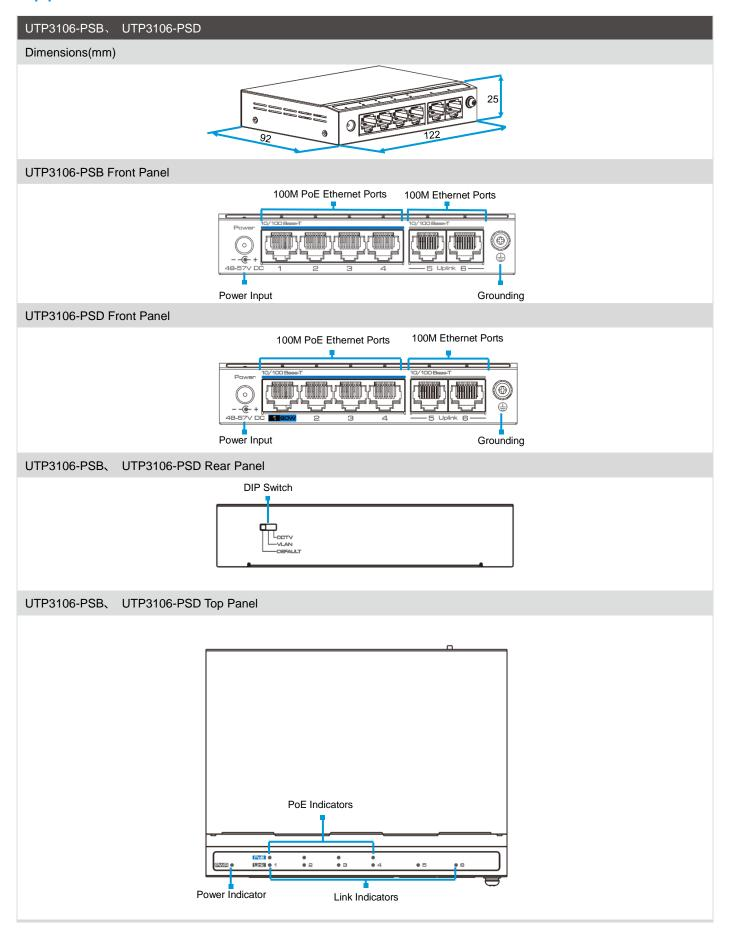


Specifications

| | UTP3106-PSB | UTP3106-PSD | UTP3210-PSD | |
|-------------------------|---|---|--|--|
| Hardware Specifications | | | | |
| Downlink Ports | 4*10/100BASE-T PoE RJ-45(Auto-MDI/MDI-X) | | 8*10/100BASE-T PoE RJ-45(Auto-MDI/MDI-X) | |
| Uplink Ports | 2*10/100BASE-T RJ-45(Auto-MDI/MDI-X) | | 2*10/100/1000BASE-T RJ-45(Auto-MDI/MDI-X) | |
| | 1*PWR, power indicator | | | |
| LED Indicators | 6*Link, port indicators | | 10*Link, port indicators | |
| | 4*PoE, PoE indicators | | 8*PoE, PoE indicators | |
| DIP Switch | Default: All ports are free to communicate, transmission distance: 0~100m. VLAN mode: downlink ports are isolated from each other, but can communicate with uplink ports. This mode supports PoE watchdog. CCTV mode: the transmission distance is extended up to 250m, but the rate is limited to 10Mbps. This mode supports PoE watchdog. | | | |
| PoE Mode DIP Switch | 1 | | Mode1: 45W max for each port Mode2: 90W max for port 1, disabled PoE function for port 2, 45W max for ports 3 to 8 each. | |
| Input Voltage | 48~57V DC | | | |
| Power Consumption | ≤130W (Full load including PoE) | | ≤160W (Full load including PoE) | |
| Dimensions (W*D*H) | 122mm*92mm*25mm | | 180mm*92mm*25mm | |
| Net Weight | 0.21kg | | 0.31kg | |
| Installation | Desktop/Wall mounted | | | |
| Material | Metal shell | | | |
| Color | Black | | | |
| Switch Property | | | | |
| Standards | IEEE 802.3, IEEE 802.3u, IEEE 802.3x | | | |
| Forwarding Modes | Store and Forward | | | |
| MAC Table | 2k | | 8k | |
| Switching Capacity | 1.2Gbps | | 5.6Gbps | |
| Packet Forwarding Rate | 0.8928Mpps | | 4.1664Mpps | |
| Power Supply | | | | |
| PoE Power Supply Type | End-span | | | |
| PoE Standard | IEEE 802.3af/at (PSE) | IEEE 802.3af/at/bt(PSE) | IEEE 802.3af/at/bt(PSE) | |
| | 1 port:1/2(-), 3/6(+) | 1 port:3/6/4/5(+),1/2/7/8(-) | 1 port:3/6/4/5(+),1/2/7/8(-) | |
| Assignment | 2~4 ports:1/2(+), 3/6(-) | 2~4 ports:1/2(+), 3/6(-) | 2~8 ports:1/2(+), 3/6(-) | |
| PoE Budget | 30W max for ports 1 to 4 each 120W max for whole switch | 90W max for port 1, 45W max for ports 2 to 4 each 120W max for whole switch | Mode1: 45W max for each port. Mode2: 90W max for port 1, disabled PoE function for port 2, 45W max for ports 3 to 8 each 150W max for whole switch | |
| Reliability | | | | |
| ESD | IEC61000-4-2, Level 3: Contact Discharge: ±6kV, Air Discharge: ±8kV | | | |
| Surge | IEC61000-4-5, line to earth: 6kV | | | |
| Operating | -10°C~55°C, 5%~95% (Non-condensation) | | | |
| | -40°C~70°C, 5%~95% (Non-condensation) | | | |



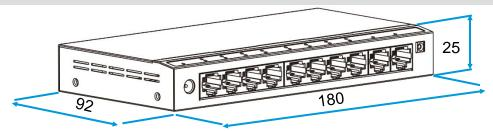
Appearances and Dimensions



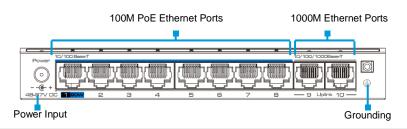


UTP3210-PSD

Dimensions(mm)



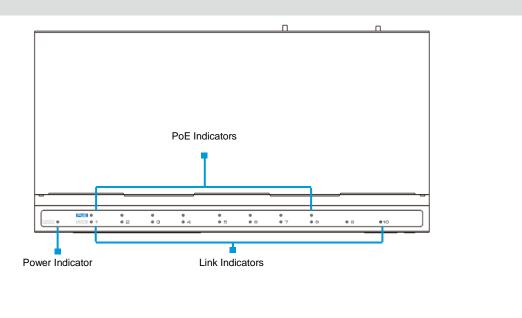
Front Panel



Rear Panel



Top Panel





Packing List

Welcome to order our products. After purchasing, you will receive:

| Item | Quantity |
|--------------------------|----------|
| Switch | 1 pc |
| Power Adapter | 1 pc |
| Power Cable | 1 pc |
| Quick Installation Guide | 1 pc |

More Information

For more information, please visit:

www.utepo.net

SHENZHEN UTEPO TECH LTD.

Head quarter: 5F, Building B, Tiange Science and Technology Park, NO.2, Luozu Industrial Avenue, Shi'yan Street, Bao'an District, Shenzhen, Guangdong, China Tel: +86-755-83898016-863 or +86-1501-2669-765 (Sales)
Email: info@utepo.net (Sales), support@utepo.net (Technical support)

©2023 SHENZHEN UTEPO TECH LTD. All Rights Reserved. Version, V1. 1 updated 2024-03-29.

The information in this document is subject to change without notice.

Every effort has been made in the preparation of this document to ensure accuracy of the contents, but all statements, information, and recommendations in this document do not constitute a warranty of any kind, express or implied.